

Welcome to Hallam Fields Junior School









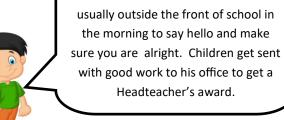


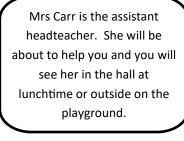




Some staff in school you might meet



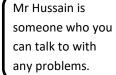




Mr Brown is the Headteacher. He is



Mrs Ashby is in our office and will help you if you need something.







Final message

We hope you liked looking at all of the photos and it is has helped you to know where some things are in school and some of the things we do. There will be lots of adults to help you, and the other children will all want to help you as well.



If over the summer holidays you have something which is worrying you, get an adult to send a message to your new class teacher or to Mr Brown (headteacher@hallamfields.derbyshire.sch.uk) and we will try to answer any questions so that you are less worried. We all can't wait to meet you. Have a brilliant summer holiday and we will see you soon.














Coming in to school



When you come to school in the morning you come in through the double gates.





This is the path that goes through our car park. We open one gate to let year 3 and 4 go this way in to school to their classes.





Coming in to school

A g se of th yo

At the bottom of the car park you go through a gate and down a few stairs. You will be able to see our cook in the kitchen starting to make lots of tasty things for dinnertime. As you walk down the stairs you will see the field and playground. You turn to the right and you can see the roof of the year 3 classrooms.





Turn to face the playground and walk down until you see the big gap in the wall.





Some of the fun things we get up to at Hallam Fields









We have lots of fun in maths too. We have special days like maths day and art day each year.





Going to your classroom



Can you see the mirror on the wall? That is so you can see around the corner to where your classroom is.



This is the year 3 block.







When you walk in Ash class is on the left and Oak class is on the right. The toilets are right in front of you and the pegs for your coat and bags are in the classrooms.







Ash Class





The toilets are just outside our classrooms. Inside the classroom there is somewhere to put your bag, coats and

Hello and a very warm welcome to Year Three! This booklet is packed full of exciting things we get up to here at our wonderful school. Everybody here is so kind, caring and helpful and there will always be somebody around to make sure that you are okay! You are about to begin the most amazing journey through learning and making lots of friends.

In Ash Class we are a team, we are kind, we are caring and we love to learn!





Some of the fun things we get up to at Hallam Fields



Sometime we do an assembly for parents and adults who look after you to come and watch.









We like it when you work together.








Oak Class





Welcome to Year Three! Inside this booklet is everything you need to know about starting at our school but there is so much more to discover. There are great lessons, exciting topics and new friends too.

In Oak Class we are just like the Oak tree; strong, proud and wonderful. I know we are going to have lots of fun as we start on our journey together.





Coming in the main entrance

Hallam Fields Junior School

Main Entrance



If you come in later after an appointment or need to go to the office you come in the main entrance. If you come in this way you will see our fish.



Hallam Fiel Junior Scho

Some of the fun things we get up to at Hallam Fields



Year 3 were learning all about mummies in Ancient Egypt.











Team work, and raising money for charity.







Meet our fish











Going to your classroom



Walk down the stairs towards the hall. We walk on the left on the stairs, going down is the green side.



Follow the stairs all the way to the bottom. You should see the reading books.







Some of the fun things we get up to at Hallam Fields







At home time



It is home time at 3.30pm for year 3. Your teacher will bring you up through the car park to the big double gates.



You will wait with them until you can see an adult who is collecting you. If your adult is ever late they will look after you until they come.









Don't forget to say hello to the BFG when you pass the reading books at the bottom of the stairs.



Walk out of the back door and you should see a very large wooden sculpture.

Don't worry about remembering all of this, there will be lots of adults to show you the way.





Going to your classroom



This is our large friendly owl. He enjoys reading.
See if you can spot his book.



Walk along the path and down the small set of steps.

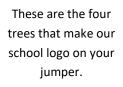






Outside









Forest Schools







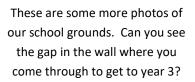
There is a big clearing under the trees that we use for forest schools, it feels like you are in the woods.





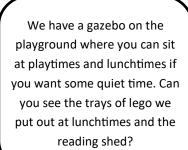
from the office













Outside



This is our butterfly garden. Year 3 have planted it and look after it.





This is Cedar classroom where we have computers to use. We have one each and they are hidden in the desks!



Forest Schools





We are lucky that we have so much space that each week we do Forest Schools outside.



We do lots of activities as a class like making dens. The Forest Schools area is in the corner of the school









Sports Trail





This is our sports trail you can play on. Race with a friend from the start to the finish.









Outside







We are so lucky that we have so much space at Hallam Fields to play on and use when we want to come outside to learn.





Outside



We do have a lot of steps to walk up and down though! See if you can count them one day and tell your teacher how many steps we have.



We have a stage area that you can play on at playtimes.







We have a big playground with a MUGA to play in.
There is a timetable on the side to tell you when it is year 3s turn to go in.







We also have a climbing wall you can use and at lunchtimes the midday supervisors get things out of the green box for you to use.





